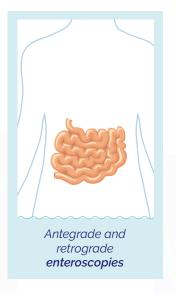
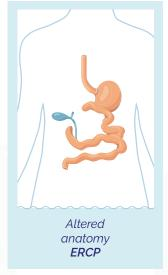
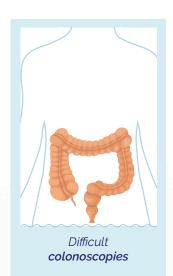
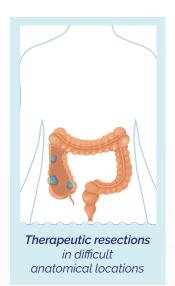
## **Path**finder<sup>®</sup> is well suited for:











Single use device. Do not reuse. Do not attempt to resterilize.

PATHFINDER Ordering Information						
Catalog No	Scope Compatitbility	Inner Diameter	Outer Diameter	Total Length		
GI 085140-2	11.5 mm-11.8 mm	14 mm	16.5 mm	85 cm		
Gl 110140-2				110 cm		
GI 085160-2	12.8 mm	16 mm	18.5 mm	85 cm		
GI 085160-2				110 cm		

PATHFINDER ENDOSCOPE CAP Ordering Information						
Catalog No	Scope Compatibility	Max Insertion Diameter (OD)	Depth	Total Length		
GI EC 0412-1	11.7 mm tip diameter	12.2 mm	4 mm	8 mm		

### References

1: Test data on file at Neptune Medical.

# Neptune (

**Neptune Medical** 1828 El Camino Real, Suite 508 Burlingame, CA 94010-3118

info@neptunemedical.com 888-202-8401 www.GIPathfinder.com

Caution: This device is cleared for sale only in the U.S. Federal law restricts sale by or on the order of a physician. Consult the information for use (IFU) insert provided with the product for indications. contraindications, warnings, precautions and potential adverse events

Pathfinder® Endoscope Overtube with Dynamic Rigidization™





Pathfinder® is a novel rigidizing overtube designed to manage loop formation, help you easily navigate to your target, and control your endoscope tip for diagnostic and therapeutic GI procedures.

## **CLINICAL BENEFITS**



Goes from flexible to rigid and back again-quickly, easily and repeatedlyto prevent looping from complicating your procedures.

Precisely control endoscope tip

Achieve one-to-one motion in almost any anatomy to allow your scope tip to move and torque exactly as you intend, making challenging maneuvers faster & easier.

Easily swap or reinsert scope in-place

Maintains an open lumen without ovalization and kinks, allowing scope swap and enabling easy removal of large specimens or multiple polyps.

Make procedures easier for you and your team

Virtually eliminates the need for abdominal pressure and position changes to manage looping, reducing frustration and exertion.



Matches curves of the endoscope

**Atraumatic Tip** Minimal tip gap

enhances safety

**Proximal Seal** 

Prevents back flow during flush and maintains insufflation



Durable Hydrophilic Coating

Sustained

procedures

benefits for long

Proprietary thin-walled endoscope cap allows easy swapping of PCF colonoscopes

WATCH **PATHFINDER IN ACTION** 



Scan code with your phone camera to view video





**ABOUT DYNAMIC RIGIDIZATION** 

Vacuum control activates thin, microcomposite layers in overtube



Intuitively toggle between Flex & Rigid states

No foreshortening or shape change

Up to 15x change in stiffness1



Length or tortuosity do not degrade stiffness



No expensive capital equipment



Single use device